2x1 feet weatherproof soft light LED panel R+G+B+W+CW with wireless control

EVO 2 is a weatherproof IP54 panel with a 100% aluminum housing, designed specifically to endure the toughest working conditions in wet or dusty locations.

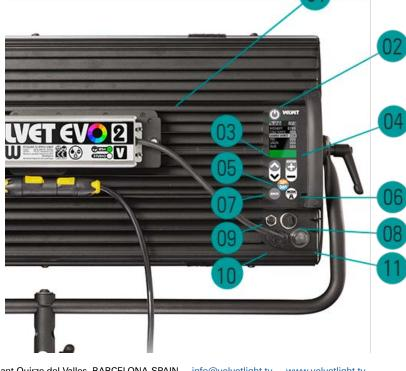
It delivers the same full output powered by two standard V-Lock or Gold Mount batteries as it does from AC power. EVO's back panel has a twist-on plate to quickly install the battery mount, AC power supply, or center ball mount.

It delivers the same full output powered by a 28V battery as it does from AC power and includes built-in wireless DMX LumenRadio, Art-Net Wi-Fi and Bluetooth to remotely control through VELVET GOYA free App.

Click here for more product information



- 1. Accessories mounting plate
- 2. Light power buttons
- **3.** Up and down scroll buttons
- 4. Enter/+ & adjustment buttons
- 5. 3200K / 5600K quick access buttons
- 6. Mode selection/ Lock buttons
- 7. Back button
- 8. XLR-5 DMX RDM In & Out connector
- 9. Mini USB connector
- 10. XLR-3 DC In connector
- 11. Main power switch









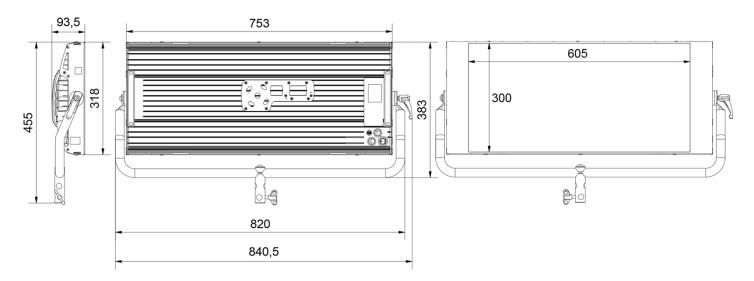
Ref.: VE2CIP54NY Datasheet: August 2023 / Page 2



SPECIFICATIONS

COLOUR TEMPERATURE	Continuously adjustable from 2500K to 10.000K					
GREEN-MAGENTA	Continuously adjustable from full minusgreen to full plusgreen					
COLOR SPECTRUM	Full color spectrum $R+G+B+W+CW$ with hue, saturation, and base colortemperature control					
CONTROL COLOR MODES	CCT, HSI, RGB, Gels and Effects base Kelvin white light can be set combined with any color					
LIGHT INTENSITY	Dimmable 0 to 100, smooth and flicker-free					
LOCAL CONTROL	With 8x shock resistant buttons and color display					
WIRE CONTROL	DMX-RDM with XLR-5 in connector					
WIRELESS CONTROL	DMX-RDM with LumenRadio, CRMX Wi-Fi Art-Net +VELVET Goya App, Bluetooth					
TLCI INDEX	96 at 3344K and 96 at 5528K					
PHOTOMETRICS	7982 lux / 741 fc at 1m / 3 feet 1300 lux / 120 fc at 3m / 10 feet					
BEAM ANGLE	115°					
DIMENSIONS	753 x 318 x 92mm / 29.6 x 12.5 x 3.6 inches					
WEIGHT	6.9 kg / 15.2 lbs (panel) 7.6 kg / 16.7 lbs (panel + yoke)					
POWER DRAW	225W (0.98A at 220VAC — 2.0A at 110VAC)					
POWER SUPPLY	24-35V DC (XLR3). VLock/ Gold Mount battery plate 90-264V AC 50/60Hz					
LED RATED LIFE	More than 50.000 hours					
POWER CONNECTION	Neutrik PowerCon TRUE1 TOP In connector					
OUTPUT FREQUENCY	2000 fps					
OPERATION TEMPERATURE	From -20° C to $+40^{\circ}$ C					
COOLING	Silent and fan-free passive cooling					
PROTECTION	IP54 weatherproof, indoor or outdoor use					
VELVET LED CYC TECHNOLOGY	Selected BIN LED core unit + optic diffuser + CPU software control					
RIGGING OPTIONS	Aluminum yoke with 28mm junior pin, multiple $\frac{1}{4}$ "-20 rigging points, pole-operated yoke.					
QUICK MOUNTING ACCESSORIES Foldable SnapBag, foldable Snapgrid, removable barn doors, cordura case, hard case						
CONSTRUCTION & FINISH	Fixture and yoke made of 100% black powdercoated extruded and sheet aluminum					

WIRE VIEW

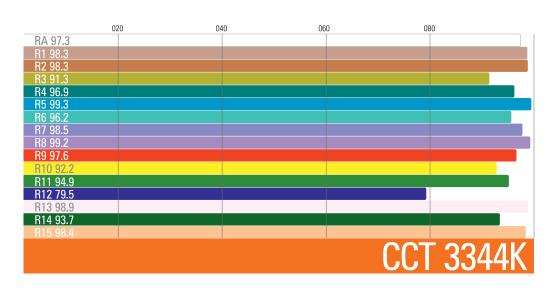


THELIGHT Luminary for cine and tv, S.L. Cerdanya, 11A. 08192 Sant Quirze del Valles. BARCELONA-SPAIN - info@velvetlight.tv - www.velvetlight.tv SPECIFICATIONS SUBJECT TO CHANGE WITHOUT NOTICE

Ref.: VE2CIP54NY Datasheet: August 2023 / Page 3



PHOTOMETRICS





	020	040	060	080	
RA 96.8					
R1 98.2					
R2 98.4					
R3 92.7					
R4 98.2					
R5 96.2					
R6 93.6					
R7 99.2					
R8 97.5					
R9 94.9					
R10 92.6					
R11 96.4					
R12 69.5					
R13 99.3					
R14 95.2					
				CCT 5	h/XK



DIAMET	ER		4,4 m/ 14.4 f	eet	8 m/ 26.2 fee	t					
											EVC 2
	7409 lux 688 fc	2390 lux 222 fc	1214 lux 112 fc	648 lux 60 fc	482 lux 44.7 fc	361 lux 33 fc	286 lux 26 fc				225W 0,98/220V 2.0/110V
E I	7982 lux 741 fc	2581 lux 239 fc	1300 lux 120 fc	705 lux 65 fc	504 lux 46.8 fc	378 lux 35 fc	298 lux 27.6 fc				96 96
V											
DISTAN	CE 1m/ 3.2	2m/ 6.5'	3m/ 9.8'	4m/ 13'	5m/ 16.4'	6m/ 19.6'	7m/ 23'	8m/ 26.2'	9m/ 29.5' 10m/ 32'	11m/ 35.2' 12m/ 39.	3'





ACCESSORIES





VEIP-PSU200W

